November 2, 2023

# Traffic Safety Grants



- FDOT Funded Law Enforcement Liaison
- Coordinator Tim Roberts
- Former Law Enforcement Officer, starting in 1987.
- First Law Enforcement Liaison for Georgia Governor's Office of Highway Safety in 1998.
- Florida LEL Program ten years (December 2013)
- Institute for Police
   Technology and
   Management at University
   of North Florida 9 years

### Overview:

The Florida Department of Transportation (FDOT) State Safety Office awards subgrants to traffic safety partners that undertake priority area programs and activities to improve traffic safety and reduce crashes, serious injuries, and fatalities. Subgrants may be awarded for assisting in addressing traffic safety deficiencies, expansion of an ongoing activity, or development of a new program.

Subgrants are awarded to state and local safety-related agencies as "seed" money to assist in the development and implementation of programs in traffic safety priority areas. Funding for these subgrants are apportioned to states annually from the National Highway Traffic Safety Administration (NHTSA) according to a formula based on population and road miles. Occasionally, additional funding may be available for projects in other program areas if there is documented evidence of an identified problem.

## **Emphasis Areas**

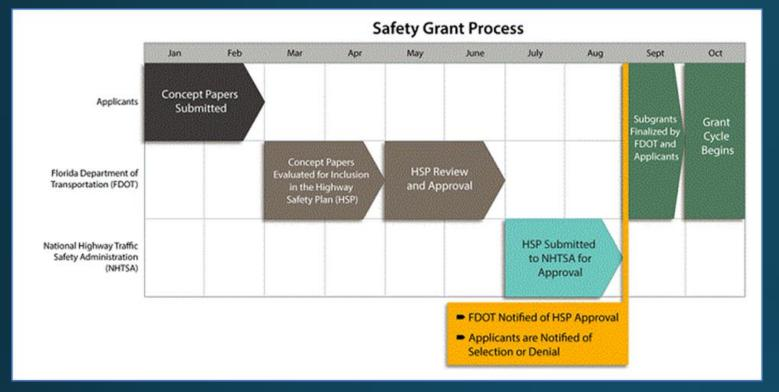
- Aging Road Users
- Community Traffic Safety
- Distracted Driving
- Impaired Driving
- Motorcycle Safety
- Occupant Protection and Child Passenger Safety
- Pedestrian and Bicycle Safety
- Public Traffic Safety Professionals Training
- Speed and Aggressive Driving
- Teen Driver Safety
- Traffic Records
- Traffic Record Coordinating Committee (TRCC)
- Work Zone Safety

## Eligibility

Many types of organizations are eligible to receive traffic safety subgrant funding: government agencies, political subdivisions of state, local, city and county government agencies, law enforcement agencies, state colleges and state universities, school districts, fire departments, public emergency service providers, and certain qualified non-profit organizations (e.g., MADD, SADD, etc.).

## Funding Cycle

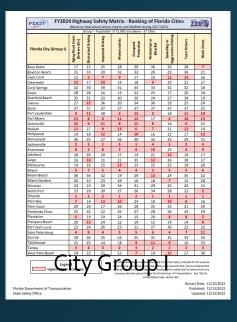
Subgrants are awarded on a federal fiscal year basis (October 1—September 30). Below is a timeline of the subgrant process.





- January 1—Last day of February—Entities interested in applying for funding submit concept papers describing their proposed efforts for the next award cycle beginning October 1.
- August-September—Entities are notified as to whether or not their concept paper has been selected and additional information on how to complete the Subgrant for Highway Safety Funds.
- October 1—Subgrant fiscal year begins
- September 30—Subgrant fiscal year ends

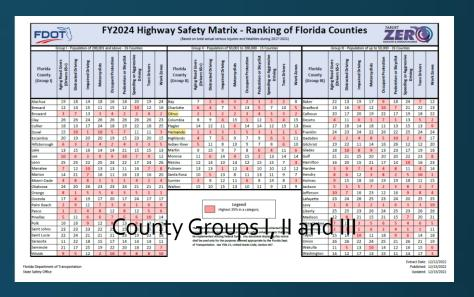
The State Safety Office reviews all concept papers for compliance with state and federal regulations. Concept papers that comply with these regulations are prioritized using the following criteria:

- Does the concept paper request, satisfy a specific traffic safety need, identified by the FDOT State Safety Office?
- Does the agency making the funding request, serve a city/county ranked in the top 35% of its
  population group for the priority area in which funds are being requested according to the Florida
  Highway Safety Matrices?
- Does the crash data supplied in the concept paper's "Statement of the Problem" document an existing traffic safety problem? (Citation data and survey results can also be used to document the problem.)
- How does this request for funding tie into the Strategic Highway Safety Plan (goals and objectivities)?
- If the agency was funded in the past, did it submit reports, invoices, and financial paperwork on a timely basis and implement the activities that were detailed in the subgrant agreement?
- Does the indirect cost rate requested significantly affect the proposed project's ability to adequately address the traffic safety need?









Purpose: The county and city matrices were designed to provide traffic safety planners an objective data-driven tool to rank traffic safety projects. Both counties and cities are divided into three population groups. The numbers in each matrix represent where each county or city ranks within their population group in a particular program area, with "1" representing the highest fatality and serious injury volume. The top 35% are highlighted in each population group by program area.

County Group I Over 200,000 - Group II 50,001 to 200,000 - Group III Up to 50,000

City Group I 75,000 and over Group II 15,000 to 74,999 Group III 3,000 to 14,999

						Group II	- Popula	ation of	50,001	to 200,0	00 - 15	Counties	6								
FOOT FOOD FOOD FOOD FOOD FOOD FOOD FOOD							·								ulation of up to 50,000 - 26 Counties						
Florida County (Group I)	Aging Road Users (Drivers 65+)	Distracted Driving	Impaired Driving	Motorcyclists	Florida County (Group II)	Aging Road Users (Drivers 65+)	Distracted Driving	Impaired Driving	Motorcyclists	Occupant Protection	Pedestrian or Bicyclist	Speeding or Aggressive Driving	Teen Drivers	Work Zones	Impaired Driving	Motorcyclists	Occupant Protection	Pedestrian or Bicyclist	Speeding or Aggressive Driving	Teen Drivers	Work Zones
Alachua	19	18	14	18						0	Pe	Šp			19	17	9	18	24	7	12
Brevard	12	14	15	11								0,			9	12	10	7	21	22	13
Broward	3	7	13	3	Davi	7	2		2	2	1	2	2	0	20	19	22	17	19	18	22
Clay	26 18	26 13	24 17	26 24	Bay	7	2	6	3	2	1	2	2	8	6	18	7	13	13 15	5	9
Collier Duval	15	10	1/	10	Charlotte	6	4	7	5	13	5	7	10	5	14 24	22	26	22	25	13 24	24
Escambia	20	19	20	20	Citations		7				,				4	8	5	10	2	9	17
Hillsborough	6	3	2	4	Citrus	2	1	2	2	3	4	3	3	2	11	14	16	26	12	12	20
Lake	13	15	16	14	Calcualita			4	4.5	4	4.2	-	Л	4.5	8	9	13	23	17	19	16
Lee	10	6	3	9	Columbia	8	9	4	15	1	12	5	4	15	25	20	20	20	22	23	8
Leon	25	25	22	25	Flagler	14	12	11	6	14	14	12	15	13	15	21	17	14	10	16	23
Manatee	7	12	10	13	lugici	17			•						- 7	4	4	8	11	4	14
Marion	14	21	7	16	Hernando	1	3	3	1	5	3	1	1	1	12	3	8	2	5	10	1
Miami-Dade	4	8	8	1				-	_	-	_		-	4.4	18	16	19	19	18	11	15
Okaloosa	24	20	26	23	Highlands	4	7	5	9	7	9	6	5	11	5	7	2	3	8	2	7
Orange	8	1	5	5	Indian River	5	11	8	10	9	7	8	6	10	16	23	12	16	9	8	4
Osceola	17 2	4 9	19	17 7	Illulali Kivel	,	11	0	10	9	/	0	U	10	26	25	23	24 6	3	25 3	25 10
Palm Beach Pasco	1	2	11 4	8	Martin	9	15	9	7	8	6	4	11	6	23	2 26	24	25	23	26	26
Pinellas	5	11	6	6			_		-	4-	_	4.0			21	15	21	15	7	20	21
Polk	16	16	9	12	Monroe	11	6	14	4	15	2	13	14	14	3	5	6	5	4	6	5
Saint Johns	23	23	23	22	Nassau	12	14	10	14	12	15	15	7	4	1	6	3	4	1	1	11
Saint Lucie	22	24	21	21	Ivassau	12	14	10	14	12	13	13	/	4	10	11	18	9	6	14	18
Sarasota	11	22	18	15	Putnam	13	13	1	12	4	10	10	12	12	22	24	25	21	26	21	19
Seminole	21	17	25	19						-					13	10	14	12	16	15	6
Volusia	9	5	12	2	Santa Rosa	10	5	13	8	11	13	11	9	7	17	13	15	11	14	17	3
					Sumter	3	8	12	11	6	8	14	8	3					Extra	ct Date:	12/12/2
lorida Department o	f Transp	ortation			Juillel	3	•	12	11	O	•	14	0	3							12/13/2
tate Safety Office					Walton	15	10	15	13	10	11	9	13	9					Up	odated:	12/13/2
												_		_							

2/2022 Updated: 12/13/2022



#### FY2024 Highway Safety Matrix - Ranking of Florida Cities

(Based on total actual serious injuries and fatalities during 2017-2021)



Legend Highest 35% in a category. The information above has been compiled from information collected for the purpose of identifying, evaluating or planning safety enhancements that may be implemented utilizing federal funds. Any document displaying this notice shall be used only for the purposes deemed appropriate by the Ronida Dept of Transportation. See Title 23, United States Code, Section 407.

Extract Date: 12/12/2022 Published: 12/13/2022 Updated: 12/13/2022

Florida City (Group III)	Aging Road Users (Drivers 65+)	Distracted Driving	Impaired Driving	Motorcyclists	Occupant Protection	Pedestrian or Bicyclist	Speeding or Aggressive Driving	Teen Drivers	Work Zones
Brooksville	4	8	7	3	14	12	24	7	4
Crystal River	7	5	21	8	29	31	29	19	22
Inverness	5	9	18	7	18	34	83	4	58

## **District Subgrants**

This summary is provided to highlight the projects that are approved for awards to subrecipients within FDOT District 7. The subrecipients are listed below by behavioral program area, since each program area has a different emphasis and countermeasure activities associated with that emphasis.

The following does not include any subgrants awarded to partners for statewide activities such as Find a Ride Florida (<a href="www.findarideflorida.org">www.findarideflorida.org</a>), safety belt measurement surveys, motorcycle education, and mass media campaigns

handled at the Central Office. The entire FY 2024 HSP can be viewed at:

https://www.fdot.gov/Safety/grants/highway-safety-plans-annual-reports.

WITHIN THE FY 2024 HSP, THERE ARE

## 23 BEHAVIORAL SUBGRANTS

PLANNED FOR AWARD TO LAW ENFORCEMENT PARTNERS WITHIN THE DISTRICT.

#### **Program Areas**

#### Community Traffic Safety Outreach

The FY 2024 HSP includes awarding subgrant funding to the following subrecipient(s) to coordinate with citizens and local traffic safety advocates within their communities to solve local traffic safety problems through traffic safety campaigns that educate drivers, motorcyclists, pedestrians, and bicyclists about the rules of the road.



#### IMPLEMENTING SUBRECIPIENT(S):

- Florida Department of Transportation District 7
- Center for Urban Transportation Research

#### Impaired Driving

The FY 2024 HSP includes awarding subgrant funding to the following subrecipient(s) to conduct overtime impaired driving enforcement efforts using DUI patrols, checkpoints, saturation, and directed patrols to get impaired drivers off the road.



#### IMPLEMENTING SUBRECIPIENT(S):

- Citrus County Sheriff's Office
- · Hillsborough County Sheriff's Office
- . Mothers Against Drunk Driving Florida
- · Pinellas County Sheriff's Office
- Tampa Police Department

#### Motorcycle Safety

The FY 2024 HSP includes awarding subgrant funding to the following subrecipient(s) to conduct a data-driven educational and high-visibility overtime enforcement program targeting unsafe motorcycle and scooter operation.



#### IMPLEMENTING SUBRECIPIENT(S):

- Citrus County Sheriff's Office
- · Hillsborough County Sheriff's Office
- Tampa Police Department

#### Occupant Protection and Child Passenger Safety

The FY 2024 HSP includes awarding subgrant funding to the following subrecipient(s) to conduct high-visibility overtime safety belt enforcement and education programs. Efforts also include presentations to promote safety belt and child restraint use at schools, local civic organizations, and community events.



#### IMPLEMENTING SUBRECIPIENT(S):

- Hillsborough County Sheriff's Office
- Tampa Police Department

#### Speeding and Aggressive Driving

The FY 2024 HSP includes awarding subgrant funding to the following subrecipient(s) to support sustained high-visibility overtime enforcement of speed limits and education of their communities about the safety implications of excessive speed and aggressive driving.



#### IMPLEMENTING SUBRECIPIENT(S):

- · Citrus County Sheriff's Office
- Hillsborough County Sheriff's Office
- Pinellas County Sheriff's Office
- Pinellas Park Police Department

- · Plant City Police Department
- St. Petersburg Police Department
- Tampa Police Department
- Tampa International Airport Police Department

#### Teen Driver Safety

The FY 2024 HSP includes awarding subgrant funding to the following subrecipient(s) to conduct teen education, Graduated Driver's License (GDL) enforcements, high-visibility overtime enforcement, and zero-tolerance drinking laws.



#### IMPLEMENTING SUBRECIPIENT(S):

Hillsborough County Sheriff's Office

## How to submit a concept paper

- Applying for Federal Highway Safety funds begins with registration in the Highway Traffic Safety Subgrant Management System.
- The system link is: <a href="https://fdot.intelligrants.com">https://fdot.intelligrants.com</a>
- Registration is submitted by clinking the "New User" button on the home screen or by contacting your agency System Administrator to request access.
- Hitting the "New User" button with take you to the registration page where you will enter your contact information.

## How to submit a concept paper

- Each organization must assign, at least one, with a maximum of two, Subrecipient System Administrators to coordinate access to the system and submit documents to the FDOT State Safety Office, on behalf of the agency.
- Subrecipient System Administrators may add access for other agency individuals to edit, view or submit concept papers.
- A Subrecipient System Administrator Request Form must be completed and signed by the agency head or delegate to grant authority to allow completion and submission of concept papers.
- Completed forms should be sent to FDOT for processing.

#### Resources

#### **Concept Paper Instructions**

https://fdotwww.blob.core.windows.net/sitefinity/docs/default-source/safety/3-grants/2024-matrix/fy2024-concept-paper-instructions---12-30-22.pdf?sfvrsn=df4a14b7\_2

## Subrecipient System Administrator Request Form

https://fdotwww.blob.core.windows.net/sitefinity/docs/default-source/safety/3-grants/suprecipient-system-administrator-request-form.docx?sfvrsn=a97b3438\_o

#### SHSP

https://www.fdot.gov/Safety/shsp/shsp.shtm

#### Countermeasure that Work – NHTSA Publication

https://fdotwww.blob.core.windows.net/sitefinity/docs/default-source/safety/3-grants/countermeasures-that-work-10th-edition.pdf?sfvrsn=1bbb1cf3\_2

## Program Evaluation Guide

https://fdotwww.blob.core.windows.net/sitefinity/docs/default-source/safety/3-grants/sampleconceptpapers/program-evaluation-guide.pdf?sfvrsn=f5a1f2a9\_o

## Sample Concept Papers

- Sample Impaired Driving concept paper
- Sample Motorcycle Safety concept paper
- Sample Occupant Protection concept paper
- Sample Pedestrian/Bicycle Safety concept paper
- Sample Speed/Aggressive Driving concept paper
- Sample Teen Driver Safety concept paper
- Sample Teen Driver Safety (Law Enforcement)
- Sample Work=zone concept paper
- Sample Letter of Support

## Questions?